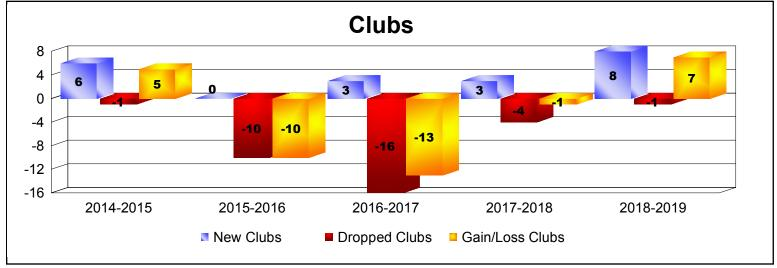
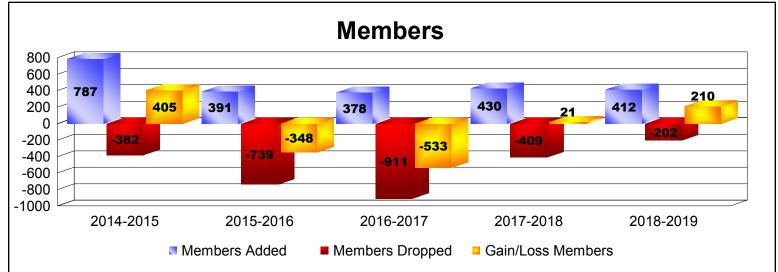
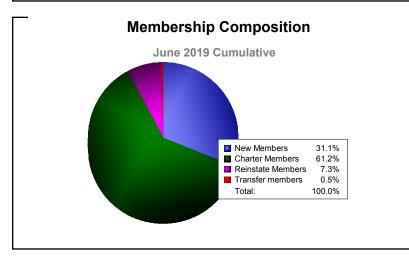
District 317 E

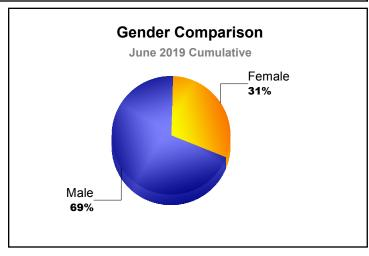
As of June 2019 Cumulative

Year	New Clubs	Dropped Clubs	Gain/ Loss Clubs	New Members	Charter Members	Reinstate Members	Transfer Members	Total Member Added	Total Members Dropped	Gain/ Loss Members
2014-2015	6	-1	5	514	183	64	26	787	-382	405
2015-2016	0	-10	-10	174	124	92	1	391	-739	-348
2016-2017	3	-16	-13	171	81	126	0	378	-911	-533
2017-2018	3	-4	-1	223	158	45	4	430	-409	21
2018-2019	8	-1	7	128	252	30	2	412	-202	210
Average	4	-6	-2	242	160	71	7	480	-529	-49









MBR0065 Page 1 of 1 10/3/2019 3:09:58PM